TRMS three- and single phase digital wattmeters



For measurements on-site or in a laboratory, a new concept: the digital power meter!

- DC or AC TRMS networks: balanced single-phase (PX 110) or three-phase (PX 120)
- Voltage, current, active/reactive/apparent powers and power factor measurements
- High degree of sensitivity
- Simple and quick implementation with direct access keys
- Numerous automatic functions: current range switching, HOLD, filtering, starting current, etc.
- Excellent readability: 3 quantities displayed simultaneously with a digit height of 14 mm
- Digital transmissions protected by infrared communication interface
- Mains power supply (optional)



PX 120 and PX 110: TRMS three- and single phase digital wattmeters

More than a wattmeter, a power meter!

Given their wide measuring range and their sensitivity, the PX 120 and PX 110 are intended for both general teaching and vocational training; examples of which are installers and company maintenance departments. To be more precise, their ability to measure RMS values in AC + DC (or TRMS) enables them to carry out measurements in the 4 quadrants on signals which are disturbed and polluted by harmonics. For these applications the PX 120 and 110 go well beyond the functions generally available on traditional wattmeters. That is why we should be talking about a new breed of instrument: the power meter!

The only difference between the two models is that the PX 120 measures powers using the three-phase three balanced wire system, whereas the PX 110 is reserved for single-phase networks.

Easy implementation

Although they offer elaborate functions, the PX 120 and PX 110 are very simple to implement. Each of the five (PX 110) or six (PX 120) keys corresponds to a single clearly identifiable function. The latter is then accessible via a single press of the key. Finally, the automatic change of range means that the user avoids having to carry out any adjustments. The instrument can be powered by batteries or the mains power supply.

User comfort and sturdiness

Their casing reinforced with an elastomer mould gives these instruments an excellent handholding capability and a sturdiness which is second to none.

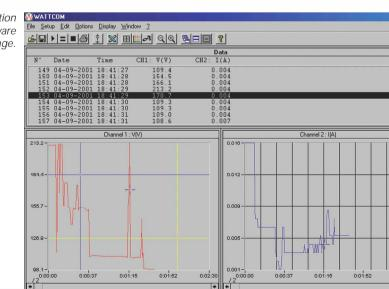
In the event of it being used on a table, a stand allows the instrument to be propped up at an angle of 30°, thus making it easier to read the results. This stand is retracted into its housing on the back of the casing when measurements are carried out on site.

Owing to their stand, the PX 120 and PX 110 are as much at ease on a table as in your hand

the past, the connectic performed merely by netised optical head w simply placed on the panel (. instrur

Tottering contacts ar

Multilingual data acquisition and processing software package.



PX 120

Smoothing function

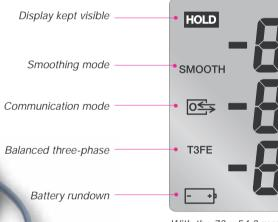
The SMOOTH function is very useful from the moment the measurement in question is an unstable one. It filters the measurements with a time constant of approximately 3 seconds. Display stability then goes from 5 counts to 2 counts.

18:54

Exceptional readability

In addition to a particularly large digit size (14 mm), the readout unit of the PX 120 and PX 110 has a display capacity of 9,999 counts (4 digits) on three lines. The user thus simultaneously displays three values. Two different tables then suffice to display all the quantities measured by the instruments.

This digital display is supplemented by different symbols which, at any moment, indicate the operating mode used, the units of each quantity or the state of the batterv.



With the 73 x 54.3 mm LCD display, the user knows what the situation is at a glance. The battery rundown indicator light warns him when the period of autonomy is down to one hour

Accessories included certificate and an operating manual. Accessories available as optional extras HX0011

HX0	012	Ν
HX0	013	D
		fe
HX0	021	Ν
* Incl	udes the s	software

D
D



Starting current

There are loads, such as engines, some

heating resistors or lighting systems which,

when started up, cause a considerable

rush of current. Although they last only a

short time, these currents can trigger

the safety devices or even damage an

installation. To counter this, the PX 120

and PX 110 are provided with the INRUSH

function, which consists

in measuring the

maximum value of the

samples over a half-

period (with this value

being maintained

until a new and

higher value is


measured).

THPIPIX

Protected digital link and software

The PX 120 and 110 have an infrared digital link, thus making it easier to put the connection into place. Moreover, this transmission mode guarantees the user improved safety; besides, the PX 120 and 110 comply with the IEC 61010-1 standard (Category III - 600 V - Pollution level 2).

A processing software package then enables different quantities to be displayed on the screen of a PC, screen print-outs to be obtained, and even measurement files to be transferred to a spreadsheet and stored.



Accessories and information required for ordering

Basically, each wattmeter is delivered with 2 voltage cables (1 red, 1 black), two 20 A current cables, 2 test probes (1 red, 1 black), 6 batteries, a verification

- Wattmeter switch
- Multiratio AC transformer (10, 15 and 30 A)
- Data acquisition and processing software package*
- for PX 120 and PX 110 wattmeter
- Mains power supply

e package on CD and the RS 232 optical lead.

C/AC three-phase three balanced wire digital wattmeter C/AC single-phase digital wattmeter



PX 120 and PX 110: TRMS three- and single phase digital wattmeters

TECHNICAL CHARACTERISTICS	PX 120	PX 110
Network type	single-phase and three-phase 3 balanced wire (T3FE	E) Single-phase
Number of counts	3 lines of 4 digits (14 mm)	3 lines of 4 digits (14 mm)
Bandwidth	DC to 1 kHz	DC to 1 kHz
Active power		
Range	10 W to 1 kW – 1 kW to 6 kW	10 W to 1 kW – 1 kW to 6 kW
Resolution	0.1 W – 1 W	0.1 W – 1 W
Basic AC / DC accuracy	1.5% R \pm 2 digits / 2.5% R \pm 5 digits	1.5% R \pm 2 digits / 2.5% R \pm 5 digits
Apparent/reactive power*		
Range	10 to 1 k – 1k to 6 k	10 to 1 k – 1k to 6 k
Resolution / Basic accuracy VA	1.5% R \pm 2 digits / 1% R \pm 2 digits	1.5% R ± 2 digits / 1% R ± 2 digits
Resolution / Basic accuracy VAR	2% R ± 2 digits	2% R ± 2 digits
Power factor		
Range	1.00	1.00
Resolution	0.01 / 3% R ± 2 digits	0.01 / 3% R ± 2 digits
Voltage		
Range	0.5 to 600 V RMS	0.5 to 600 V RMS
Resolution	100 mV	100 mV
Basic AC/DC accuracy	0.5% R \pm 2 digits / 1% R \pm 3 digits	0.5% R ± 2 digits / 1% R ± 3 digits
Input impedance	1 MΩ	1 MΩ
Current		
Range	10 mA to 2 A - 2 A to 10 A RMS	10 mA to 2 A - 2 A to 10 A RMS
Resolution	1 mA – 10 mA	1 mA – 10 mA
Basic AC/DC accuracy	0.7% R \pm 5 digits / 1.5% R \pm 5 digits	0.7% R ± 5 digits / 1.5% R ± 5 digits
Starting current		
Range	5 A – 65 A (peak)	5 A – 65 A (peak)
Resolution / Accuracy	100 mA / 10% R ± 2 digits	100 mA / 10% R ± 2 digits

*Apparent power = VA - reactive power = VAR - In three-phase, the measurement is only exact for sinusoidal signals.

GENERAL CHARACTERISTICS	PX 120	PX 110
Interfaces and software	yes	yes
Operating temperature	0 to 50°C	0 to 50°C
Storage temperature	-40 to 70°C	-40 to 70°C
Power supply	6 batteries of 1.5 V (LR6) / mains	6 batteries of 1.5 V (LR6) / mains
Autonomy	40 hours	40 hours
Dimensions (depth x length x height)	60 x 108 x 211 mm	60 x 108 x 211 mm
Weight	835 g	835 g
IEC 61010 safety standard	600 V, Cat. III, pollution level 2	600 V, Cat. III, pollution level 2
Guarantee	1 year	1 year

Characteristics subject to modifications according to technological developments.



FRANCE

190, rue Championnet 75876 PARIS Cedex 18 Tel: +33 1 44 85 44 86 Fax: +33 1 46 27 95 59 e-mail: export@chauvin-arnoux.fr www.chauvin-arnoux.fr UNITED KINGDOM /Chauvin Arnoux Ltd Waldeck House -Waldeck Road MAIDENHEAD SL6 8BR Tel: 01628 788 888 Fax: 01628 628 099 e-mail: info@chauvin-arnoux.co.uk www.chauvin-arnoux.co.uk For assistance and ordering

MXM